

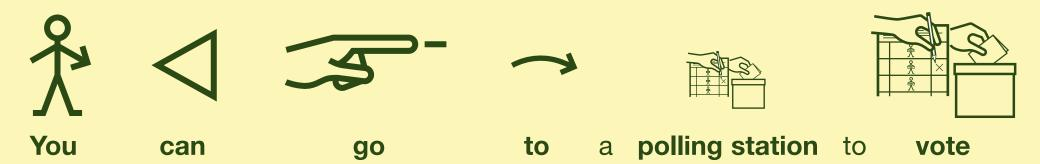





Voting

at the Polling Station

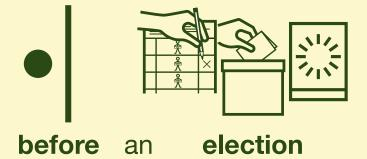









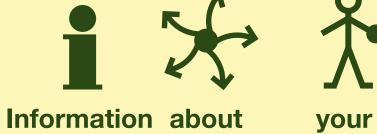









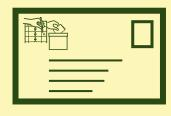









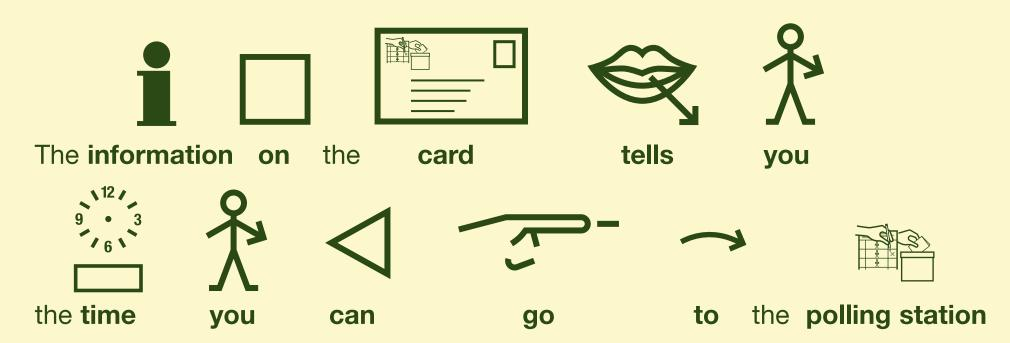





polling station is on the

card













tells



you the way





to




your



polling station









you



can



go



to the polling station





must




go

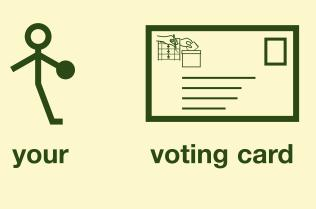


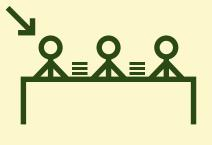
into the polling station











to a member of staff















The staff

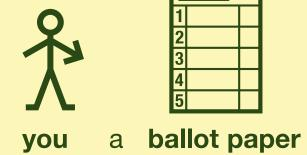




address

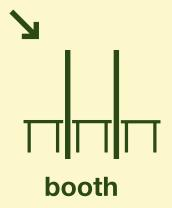













a














The **ballot paper** will **tell**

you a list of names of people













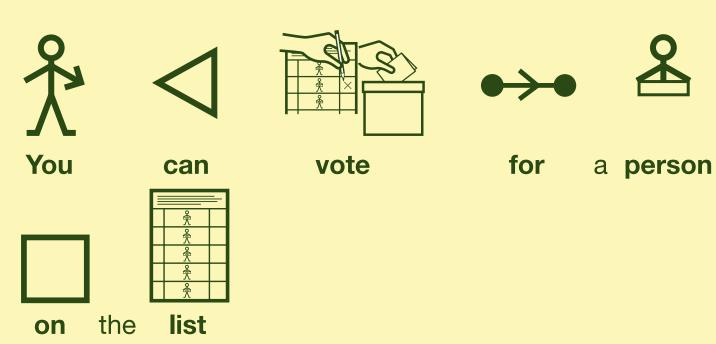
if the person is

The ballot paper will tell



a member of a political party









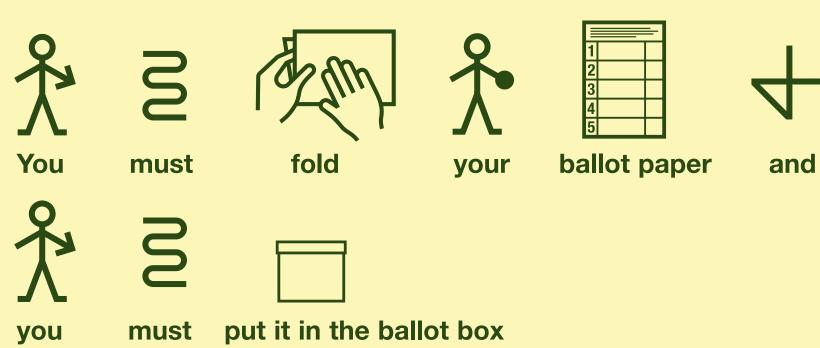




You must

put a cross in the box next to the person's name











Symbols have proved to be an effective way of making written information more accessible for some people with learning disabilities.

This booklet uses Makaton symbols with written text.

If you are a facilitator for someone who is a symbol or a sign user, please note the following general tips:

- Bear the individual in mind. Try to identify any concepts and symbols you think may be difficult for the person to understand. You may need to teach the meaning of these first.
- Using signs can also be helpful for people with learning disabilities to support the understanding of the text and the symbols.

Interpretation and translation into Makaton Symbols provided by The Makaton Charity (Registered Charity no 1119819)

Makaton Symbols © The Makaton Charity 2010 (Tel 01276 606760, Email info@makaton.org)

Designed and produced by the Corporate Communications Unit and the Electoral Registration Service Wandsworth Council, with the help of Members of the Battersea Social Education Centre.